# Scholarly publishing behavior in Slovakia ... are we ready for repositories?



Jaroslav Šušol, Miriam Ondrišová, Jana Ilavská, Marcela Kopecká

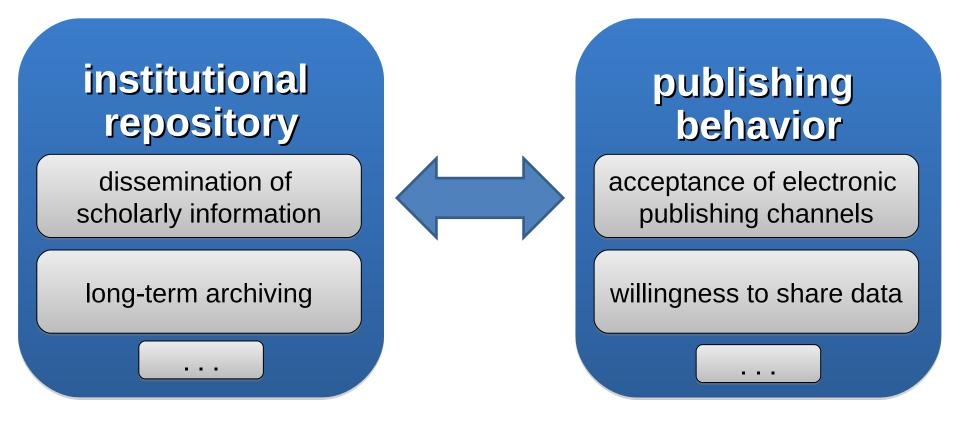
Comenius University in Bratislava, Faculty of Arts Department of Library and Information Science



jaroslav.susol@fphil.uniba.sk

15th Conference on Grey Literature

# Digital institutional repository (IR) & publishing behavior



# Institutional repositories in Slovakia (1)

#### DLIS research

VEGA 1/0429/10 Information ecology of the academic inf. environment
 APVV-0280-10 Cognitive travelling in digital space

#### Questionnaire survey

- 39 universities & colleges (20 public, 3 state 12 private, 4 international)
   & Slovak Academy of Sciences
- 27 evaluable questionnaires

   (among them all significant institutions)
   (among them all significant institutions)
- Current state:
  - 14 institutions have IR (2 standalone IRs, 13 IR via local storage), 12 institutions have plans to build IR
  - in 18 cases IR building had been initiated by library
  - CU local storage available via OPAC:
     > 52.400 theses in e-form, > 400 digitalized university proceedings, > 50 text books


# Institutional Repositories in Slovakia <sup>(2)</sup>

#### **Questionnaire survey**



### problems & barriers:

- copyright and other related legislation
- financial issues
- lack of cooperation among relevant departments within institution (management, library, IT, archives, etc.)
- reluctance to share results of scientific research out of official publication channels (i.e. prestigious publishers, renowned journals)
- individual traits (technical skills, age, etc.)



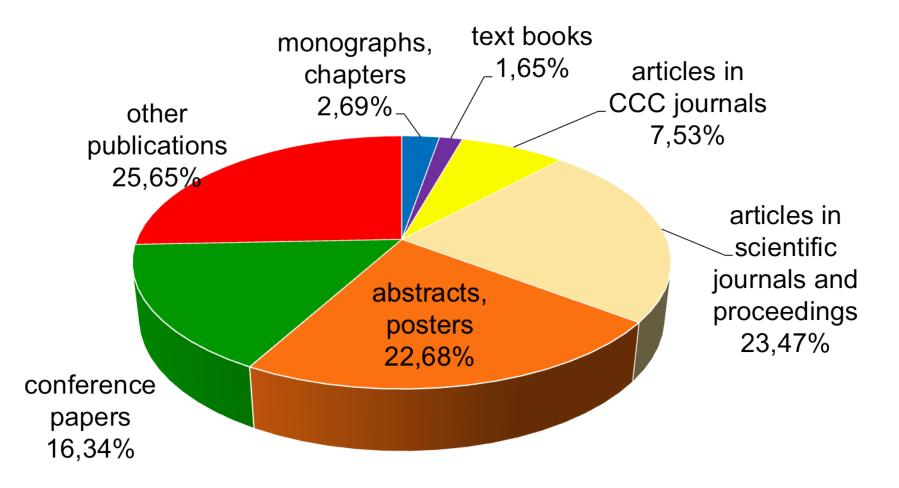
## **Registration of publication outputs – evaluation of research performance**

- Library law 183/2000 Coll.
- Act No. 455/2012 on Higher Education Institutions & Directive of Ministry of Education No. 456/2012 Coll.
- 83 publication categories,
   8 citation categories
  - number of publication outputs and allocation of funds = direct linkage
  - scanned documentation
  - plan = full texts in IR

AA	A Scie	entific monographs published in foreign publishing	houses					
8	AAB	Scientific monographs published in domestic publishing	houses					
U C	ADM Scientific papers in foreign journals registered by WoS or SCOPU							
redi	AGJ Author's certificates, patents, inventions							
ournals register	AEH Brief information or abstracts of scientific papers in domestic current journals	CAA Artistic monog translations and au catalogs published ir publishing hous	araphs, uthor's n foreign ses	B Academicte				
gn jo		EDI Reviews in journals and proceeding	gs	xtb				
orei		AGI Reports on solved scientific research tasks						
ic papers in f		BBA Chapters in professional monographs published in foreign publishing houses	GII Other publ	published in				
<b>ADC</b> Scientific papers in foreign journals registered in CCC	scientific papers in domestic c als	BBA Chapters in professional monographs published in foreign publishing houses (pipplication works (pipplication morks (pipplication morks (pipplication morks (pipplication morks (pipplication morks (pipplication morks) (pipplication morks)	GII Other publications and documents which is not possible to class according categories mentioned	ACB Academic textbooks published in domestic publishing houses				
	curren	Α Ξ	s not	Ises				

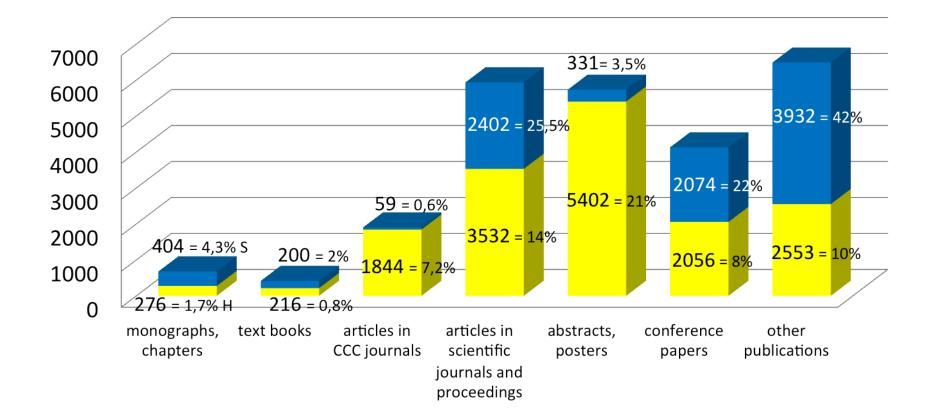
#### CU publication outputs 2011-2013 <sup>(1)</sup> - document types

Total number of publications = **25.281** (about 9.000 publ. per year)



### CU publication outputs 2011-2013 <sup>(2)</sup>

different faculties (disciplines) => different document types (channels)



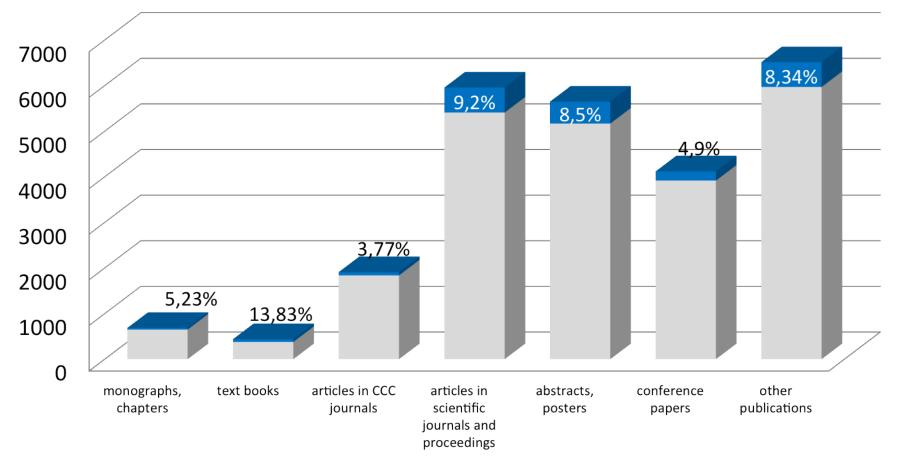
Soft science 37% - 8 faculties: FLAW, FPHIL, FSPORT, FEDU, FEVTH, FRCTH, FM, FSES

Hard science 63% - 5 faculties: FMED, JFMED, FPHARM, FNS, FMPH

15th Conference on Grey Literature

# CU publication outputs 2011-2013 <sup>(3)</sup>

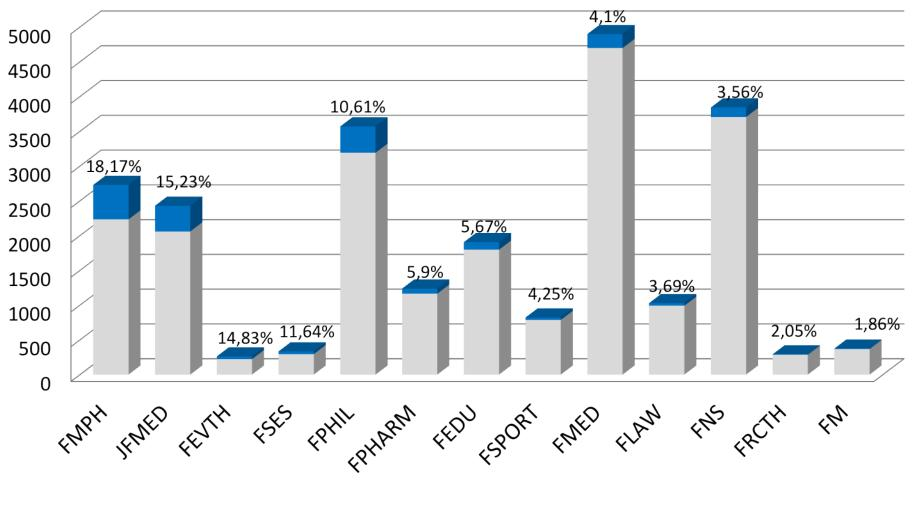
percentage of online publications within given document types



Print (CU total 92%)

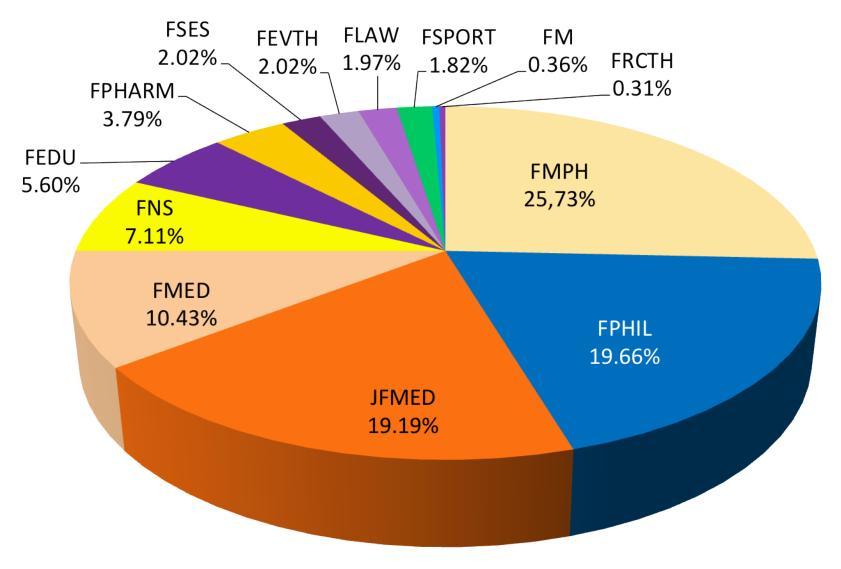
Online (CU total 8%)

#### CU publication outputs 2011-2013 <sup>(4)</sup> percentage of online publications by faculties



Print (CU total 92%)
Online (CU total 8%)

#### CU publication outputs 2011-2013 <sup>(5)</sup> online publications – percentage by faculties



#### **CU faculties with highest rate of online publications** - most frequent publishing channels

# FMPH

#### arxiv.org, cern.ch

- preprints, articles in journals with high impact factor, conference proceedings
  - tradition

# FMED, JFMED

#### sciencedirect.com, bmj.sk, medical portals

 articles in Slovak (domestic) and foreign journals, abstracts

# FPHIL

- Slovak domain websites (.sk)
- articles in Slovak journals, collections of papers
  - Slovak language, local topics


# **CU online publications**

#### distributed local storages

16.78% of all online publications are accessible from the domain of Comenius University (uniba.sk)
distributed on 48 various location



difficult discoverability preservation



15th Conference on Grey Literature

#### CU online publications citation impact

### online publications

= better visibility, discoverability

**increasing** average **citation** number in some publication categories, especially:

scientific domestic proceedings & collections of papers	articles in professional <b>domestic</b> journals	textbooks for higher education institutions	articles in CCC	articles in foreign scientific journals
---	--	--	--------------------	--



# CU institutional repository ... what's next?

- CU information strategy
- institutional showcase for research CU scientific park
- encourage collaboration between researchers/authors, departments, faculties, libraries...
- deal with legislation problems

